

22-23 Climate Survey for Parents/Guardians

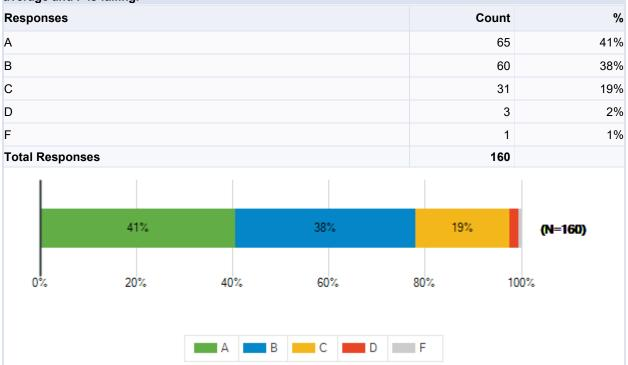
Survey Results

Foster High School

Lamar Consolidated ISD February 1 - 22, 2023



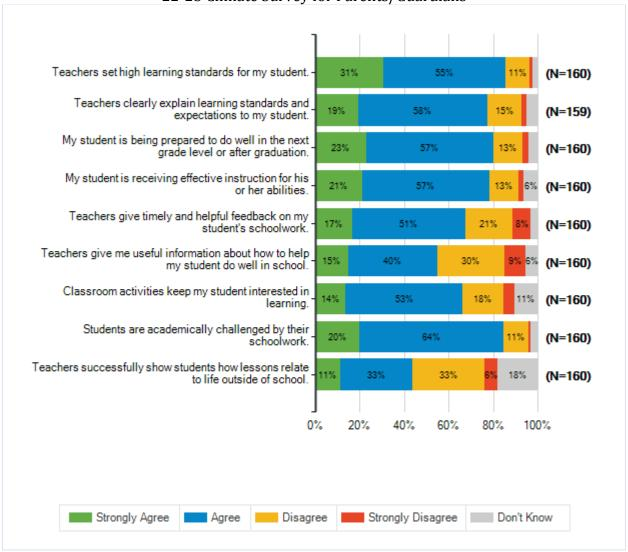
Students receive grades of A, B, C, D or F to report the quality of their work. What grade would you give the overall quality of the education at your student's school? On this scale, A represents outstanding, C is average and F is failing.



How strongly do you agree or disagree with each of the following statements?

Below are statements about the quality of education your student receives at this school. As you respond, please think about your experiences this school year.

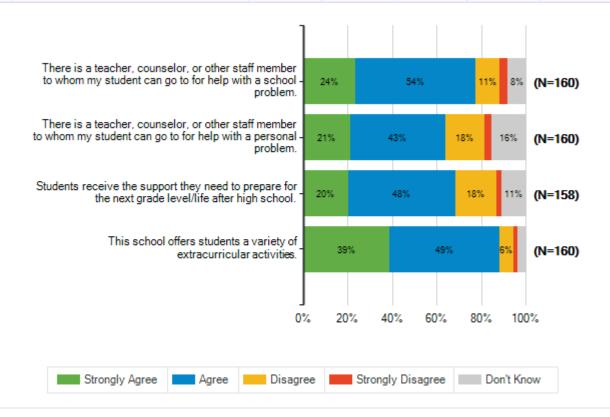
		Strongly Agree	Agree	Disagree	Strongly Disagree	Don't Know	Total Responses
	Teachers set high learning	49	88	17	2	4	
(a)	standards for my student.	31%	55%	11%	1%	3%	160
	Teachers clearly explain	31	92	24	4	8	
(b)	learning standards and expectations to my student.	19%	58%	15%	3%	5%	159
	My student is being prepared	37	91	21	4	7	
(c)	to do well in the next grade level or after graduation.	23%	57%	13%	3%	4%	160
	My student is receiving	34	91	21	4	10	
(d)	effective instruction for his or her abilities.	21%	57%	13%	3%	6%	160
	Teachers give timely and	27	81	34	13	5	
(e)	helpful feedback on my student's schoolwork.	17%	51%	21%	8%	3%	160
	Teachers give me useful	24	64	48	15	9	
(f)	information about how to help my student do well in school.	15%	40%	30%	9%	6%	160
	01	22	84	29	8	17	
(g)	Classroom activities keep my student interested in learning.	14%	53%	18%	5%	11%	160
	Students are academically	32	103	18	2	5	160
(h)	challenged by their schoolwork.	20%	64%	11%	1%	3%	
	Teachers successfully show	18	52	52	9	29	
(i)	students how lessons relate to life outside of school.	11%	33%	33%	6%	18%	160



How strongly do you agree or disagree with each of the following statements?

Below are statements about the support students receive at school. As you respond, please think about your experiences this school year.

		Strongly Agree	Agree	Disagree	Strongly Disagree	Don't Know	Total Responses
	There is a teacher, counselor, or other staff member to (a) whom my student can go to for help with a school problem.	38	86	17	6	13	
(a)		24%	54%	11%	4%	8%	160
	There is a teacher, counselor, or other staff member to b) whom my student can go to for help with a personal problem.	34	68	28	5	25	
(b)		21%	43%	18%	3%	16%	160
	Students receive the support they need to prepare for the	32	76	29	4	17	
(c)	next grade level/life after high school.	20%	48%	18%	3%	11%	158
	This school offers students a	62	79	10	3	6	
(d)	variety of extracurricular activities.	39%	49%	6%	2%	4%	160

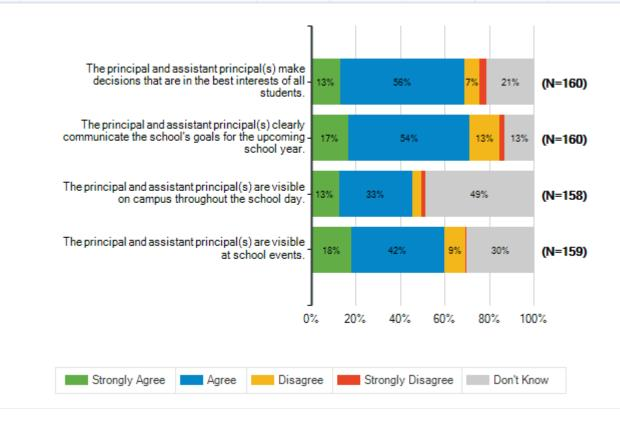


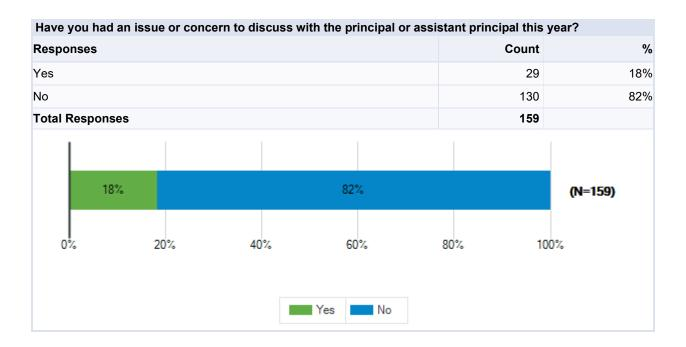
How strongly do you agree or disagree with each of the following statements? Below are statements about the support students receive at school. As you respond, please think about your experiences this school year. **Strongly** Strongly Total Agree Disagree **Don't Know** Disagree Responses **Agree** 22 3 86 24 24 My student receives support (a) that addresses his or her 159 14% 54% 15% 2% 15% individual needs. 22 5 87 28 18 (b) My student's teacher(s) is/are available when needed. 160 14% 3% 11% 54% 18% My student is able to 44 89 21 6 0 (c) complete all of his/her assignments in a timely 160 0% 28% 56% 13% 4% manner. My student receives support that addresses his or her 15% 15% (N=159)individual needs. My student's teacher(s) is/are available when needed. -18% (N=160)My student is able to complete all of his/her 28% 56% 13% (N=160)assignments in a timely manner. 0% 20% 40% 60% 80% 100% Strongly Disagree Strongly Agree Agree Disagree Don't Know

How strongly do you agree or disagree with each of the following statements?

Below are statements related to the principal and assistant principals. As you respond, please think about your experiences this school year.

		Strongly Agree	Agree	Disagree	Strongly Disagree	Don't Know	Total Responses
	The principal and assistant principal(s) make decisions	21	89	11	5	34	
(a)	a) that are in the best interests of all students.	13%	56%	7%	3%	21%	160
	The principal and assistant principal(s) clearly) communicate the school's goals for the upcoming school year.	27	87	21	4	21	
(b)		17%	54%	13%	3%	13%	160
	The principal and assistant principal(s) are visible on	20	52	6	3	77	
(c)	campus throughout the school day.	13%	33%	4%	2%	49%	158
	The principal and assistant d) principal(s) are visible at school events.	29	66	15	1	48	
(d)		18%	42%	9%	1%	30%	159



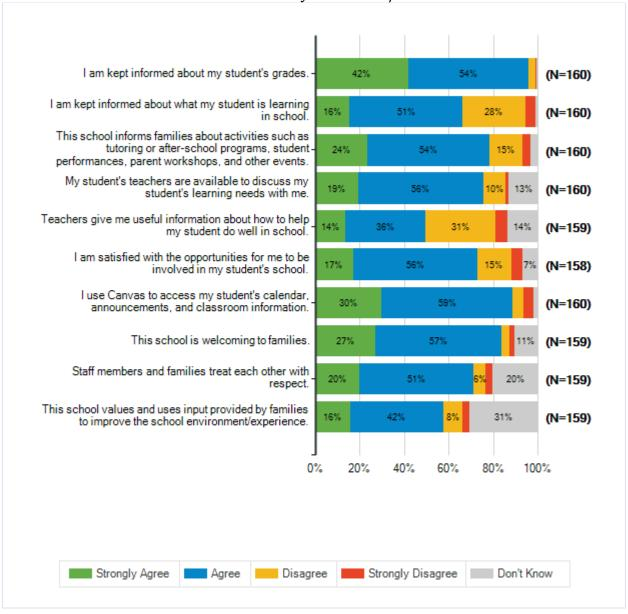


	,	Strongly	Agree	th a school ad Disagree	Strongly	Don't Know	Total
		Agree	_		Disagree		Responses
_ \	he or she was available to	8	15	5	1	0	20
a)	talk to you.	28%	52%	17%	3%	0%	29
	he or she was courteous	6	17	3	1	2	
2)	and listened to your concerns.	21%	59%	10%	3%	7%	29
	he or she responded to	7	16	2	2	2	
c)	your concerns in a professional manner.	24%	55%	7%	7%	7%	29
	he or she resolved your	6	15	2	3	3	
d)	concerns.	21%	52%	7%	10%	10%	29
	he or she wa	arangoic ii	o tain to you.	28%	52%	17%	N=29)
	he or she was court			2017	1		N-29)
			concerns.	21%	59%	10% 7% (N=29)
	he or she respon		oncerns in a onal manner.	24%	55%	<mark>7% 7%</mark> 7% (N=29)
	he or sh	e resolved yo	ur concerns	21%	52%	<mark>7% 10%</mark> 10% (N=29)
]	ا د 20% د	40% 60%	80% 100%	
			0%	. 20% -	+0% 00%	00% 100%	,

How strongly do you agree or disagree with each of the following statements?

Below are statements about the relationship between you and your student's school. As you respond, please think about your experiences this school year.

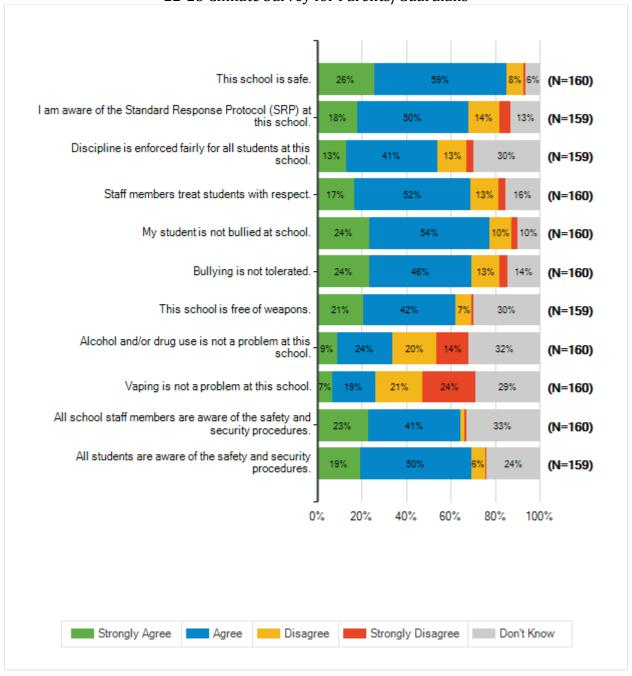
		Strongly Agree	Agree	Disagree	Strongly Disagree	Don't Know	Total Responses
	I am kept informed about my	67	86	5	1	1	
(a)	student's grades.	42%	54%	3%	1%	1%	160
	I am kept informed about	25	81	45	7	2	
(b)	what my student is learning in school.	16%	51%	28%	4%	1%	160
	This school informs families about activities such as tutoring or after-school	38	87	24	6	5	
(c)	programs, student performances, parent workshops, and other events.	24%	54%	15%	4%	3%	160
	My student's teachers are available to discuss my	31	90	16	2	21	
(d)	student's learning needs with me.	19%	56%	10%	1%	13%	160
	Teachers give me useful	22	57	50	8	22	
(e)	information about how to help my student do well in school.	14%	36%	31%	5%	14%	159
	I am satisfied with the	27	88	24	8	11	
(f)	opportunities for me to be involved in my student's school.	17%	56%	15%	5%	7%	158
	I use Canvas to access my student's calendar,	48	94	8	7	3	
(g)	announcements, and classroom information.	30%	59%	5%	4%	2%	160
	This school is welcoming to	43	90	6	3	17	
(h)	families.	27%	57%	4%	2%	11%	159
	01.55	32	81	9	5	32	
(i)	Staff members and families treat each other with respect.	20%	51%	6%	3%	20%	159
	This school values and uses	25	67	13	5	49	
(j)	input provided by families to improve the school environment/experience.	16%	42%	8%	3%	31%	159



How strongly do you agree or disagree with each of the following statements?

Below are statements related to safety and behavior. As you respond, please think about your experiences this school year.

this	s school year.						
		Strongly Agree	Agree	Disagree	Strongly Disagree	Don't Know	Total Responses
		41	95	12	2	10	
(a)	This school is safe.	26%	59%	8%	1%	6%	160
	I am aware of the Standard	29	79	22	8	21	
(b)	Response Protocol (SRP) at this school.	18%	50%	14%	5%	13%	159
		21	65	21	5	47	
(c)	Discipline is enforced fairly for all students at this school.	13%	41%	13%	3%	30%	159
	Staff mambara tract atudanta	27	83	20	5	25	
(d)	Staff members treat students with respect.	17%	52%	13%	3%	16%	160
	My student is not bullied at	38	86	16	4	16	
(e)	school.	24%	54%	10%	3%	10%	160
		38	73	20	6	23	
(f)	Bullying is not tolerated.	24%	46%	13%	4%	14%	160
	This school is free of	33	66	11	2	47	
(g)	weapons.	21%	42%	7%	1%	30%	159
	Alcohol and/or drug use is not	15	39	32	23	51	
(h)	a problem at this school.	9%	24%	20%	14%	32%	160
	Vaping is not a problem at	11	31	34	38	46	
(i)	this school.	7%	19%	21%	24%	29%	160
	All school staff members are	37	66	3	1	53	
(j)	aware of the safety and security procedures.	23%	41%	2%	1%	33%	160
	All students are aware of the	31	79	10	1	38	
(k)	safety and security procedures.	19%	50%	6%	1%	24%	159

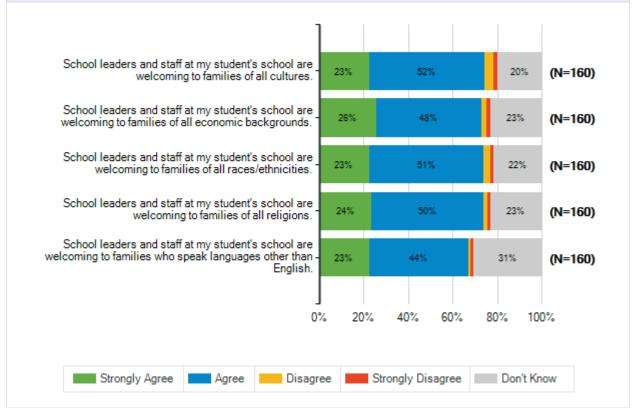


How strongly do you agree or disagree with each of the following statements? Below are statements related to how the school is managed. As you respond, please think about your experiences this school year. **Strongly** Strongly Total Agree Disagree **Don't Know** Responses Disagree **Agree** 44 93 3 10 10 160 (a) My student's school is clean. 28% 58% 6% 2% 6% 40 92 15 0 13 (b) My student has the resources needed for classes. 160 25% 9% 0% 8% 58% My student's school is well-44 92 3 10 11 maintained, with working air (c) conditioning and heat, 160 7% 2% 6% 28% 58% adequate lighting, and wellkept grounds. My student's school is clean. -28% 58% (N=160)My student has the resources needed for classes. 25% 58% (N=160) My student's school is well-maintained, with working air conditioning and heat, adequate lighting, and-28% 58% (N=160)well-kept grounds. 0% 20% 40% 60% 80% 100% Strongly Agree Agree Disagree Strongly Disagree Don't Know

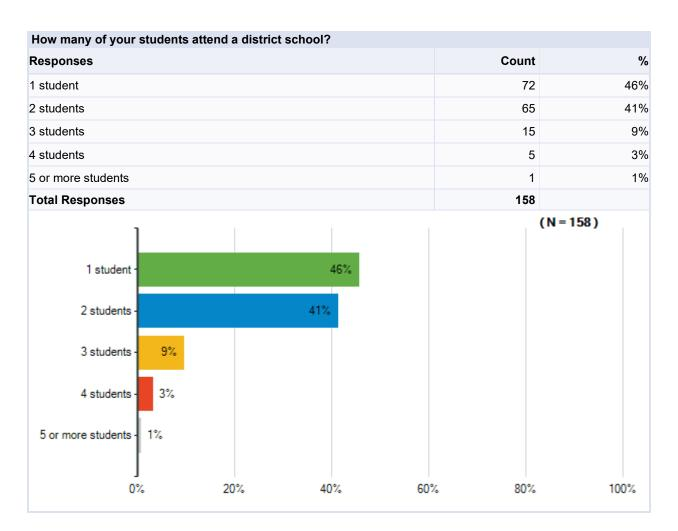
Culture and ClimateThinking about Foster High School , how strongly do you agree or disagree with each of the following statements?

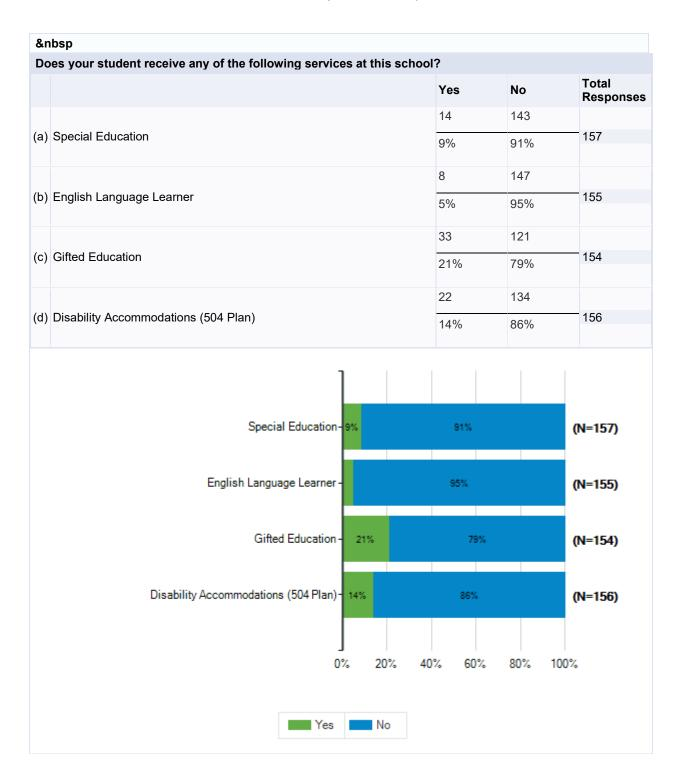
Culture and ClimateThinking about Foster High School , how strongly do you agree or disagree with each of the following statements?

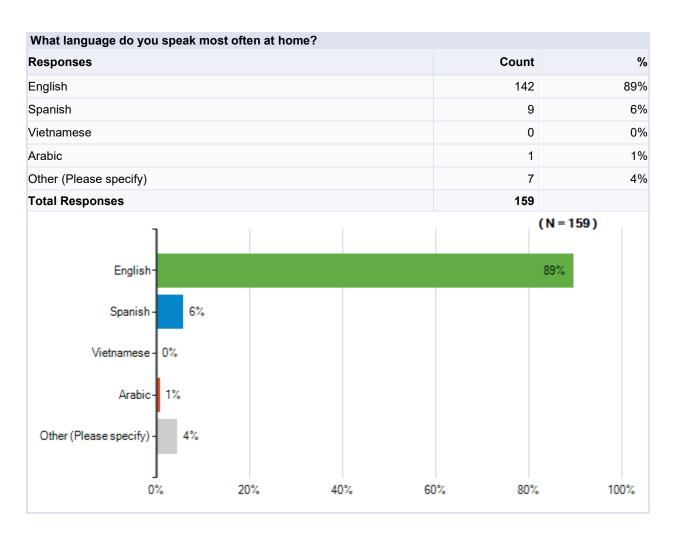
		Strongly Agree	Agree	Disagree	Strongly Disagree	Don't Know	Total Responses
	School leaders and staff at my student's school are	36	83	6	3	32	
(a)	welcoming to families of all cultures.	23%	52%	4%	2%	20%	160
	School leaders and staff at my student's school are	41	76	3	3	37	
(b)	welcoming to families of all economic backgrounds.	26%	48%	2%	2%	23%	160
	School leaders and staff at my student's school are	36	82	5	2	35	
(c)	welcoming to families of all races/ethnicities.	23%	51%	3%	1%	22%	160
	School leaders and staff at my student's school are	38	80	3	2	37	
(d)	welcoming to families of all religions.	24%	50%	2%	1%	23%	160
	School leaders and staff at my student's school are	36	71	2	2	49	
(e)	welcoming to families who speak languages other than English.	23%	44%	1%	1%	31%	160



Responses				Count	%		
Pre-Kindergarten				0	0%		
Kindergarten				0	0%		
Grade 1	Grade 1						
Grade 2				0	0%		
Grade 3				0	0%		
Grade 4				0	0%		
Grade 5				0	0%		
Grade 6				0	0%		
Grade 7				0	0%		
Grade 8				0	0%		
Grade 9				52	33%		
Grade 10				46	29%		
Grade 11				36	23%		
Grade 12				24	15%		
Total Responses				158			
Pre-Kindergarten - 0% Kindergarten - 0% Grade 1 - 0% Grade 2 - 0% Grade 3 - 0% Grade 4 - 0% Grade 5 - 0% Grade 6 - 0% Grade 7 - 0% Grade 8 - 0% Grade 9 - 0% Grade 10 - 00% Grade 11 - 00%	33% 29% 23%			(N =	158)		
Grade 12- 0%	20%	40%	60%	80%	100%		







Responses			Count		%
Mail			24		15%
Email			150		94%
Telephone			73		46%
Website			18		11%
Notices brought home by student			26		16%
In-person meetings			42		26%
Other (Please specify)			3		2%
Total Unique Responses			159		
Total Responses			336		
Mail - Email -	15%			(N = 159)	
Telephone -		46%			
Telephone - Website -	11%	46%			
Website -	16%	46%			
Website -		46%			

Note: Multiple answers per participant possible. Percentages added may exceed 100 since a participant may select more than one answer for this question.

40%

60%

80%

100%

20%

0%

Responses				Co	unt	%
Email					151	95%
District All-Call system (Skylert)					0	0%
District website					3	2%
Facebook					0	0%
Twitter					0	0%
Notice brought home by student					1	1%
From another parent					0	0%
From a District employee					2	1%
Local news media (TV, radio, newspaper, website))				0	0%
Other (Please specify)					2	1%
Total Responses					159	
	1	ı	ı		(N = 1	159)
Email	-					95%
District All-Call system (Skylert)	- 0%					
District website	2%					
Facebook	-0%					
Twitter	- 0%					
Notice brought home by student	1%					
From another parent	- 0%					
From a District employee	- 1%					
Local news media (TV, radio, newspaper, website)	- 0%					
Other (Please specify)	1%					
	1					